

EuroMPI Tutorial 2015/09/21 Bordeaux

Understanding and managing hardware affinities on hierarchical platforms
With Hardware Locality (hwloc)

Brice Goglin – TADaaM Team – Inria Bordeaux Sud-Ouest

Agenda

- Quick example as an Introduction
- Bind your processes
- What's the actual problem?
- Introducing hwloc (Hardware Locality)
- Command-line tools
- C Programming API
- Conclusion



Materials

Everything is available under

http://people.bordeaux.inria.fr/goglin/eurompi http://tinyurl.com/hwloc

Later, archived with other tutorials

http://www.open-mpi.org/projects/hwloc/tutorials

Quick example as an Introduction



Machines are increasingly complex



Machines are increasingly complex

- Multiple processors
- Multicore processors
- Simultaneous multithreading
- Shared caches
- NUMA
- Multiple GPUs, NICs, ...

We cannot expect users to understand all this

Example with MPI

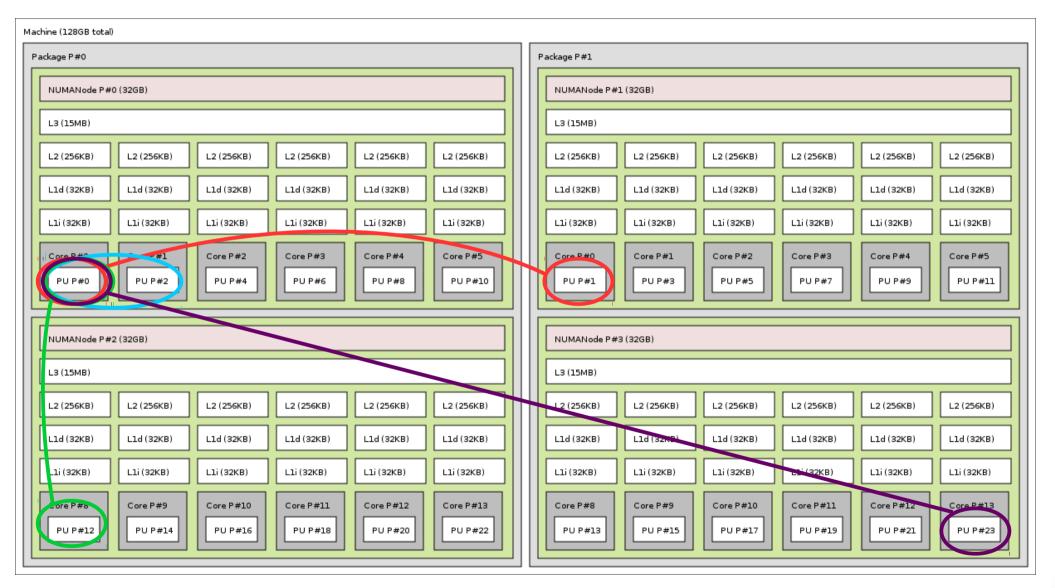
- New cluster in this building
 - 12-core Xeon E5-2600v3 with NVIDIA K40, etc.

- Nice, let's run some benchmarks!
 - Open MPI 1.8.1
 - Intel MPI benchmarks 3.2

Example with MPI (2/3)

- Between cores 0 and 1
 - 540ns, 3500MiB/s
- Between cores 0 and 2
 - 330ns, 4220MiB/s
- Between cores 0 and 12
 - 430ns, 4290MiB/s
- Between cores 0 and 23
 - 590ns, 3410MiB/s

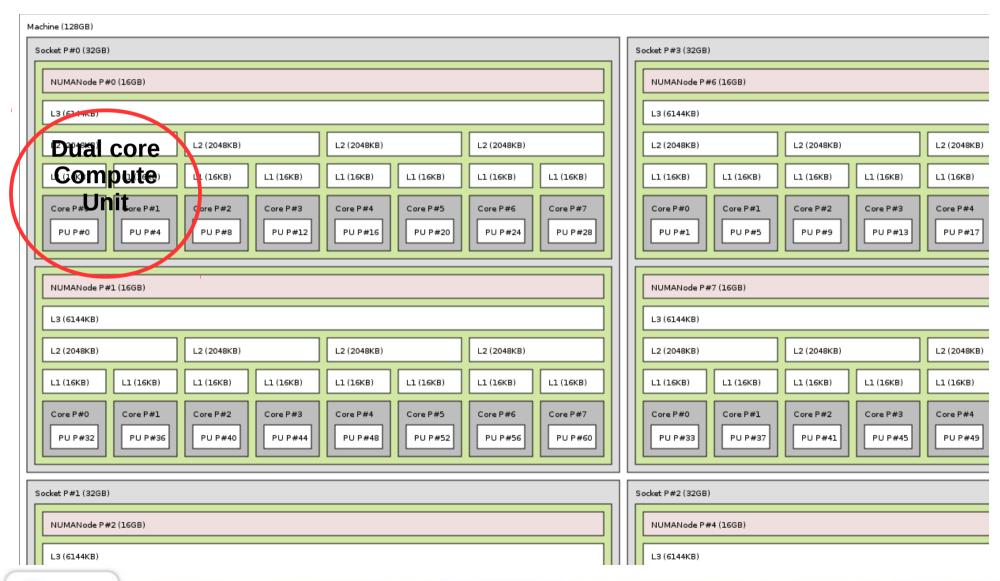
What is going on?



Example with MPI (3/3)

- Between cores in same NUMA node
 - 330ns, 4220MiB/s
- Between cores in different NUMA nodes of same processor
 - 430ns, 4290MiB/s
- Between cores in different processors
 - 540ns, 3500MiB/s
- Between cores in different processors and NUMA nodes far away from each other
 - 590ns, 3410MiB/s

What about AMD machines? Even worse!

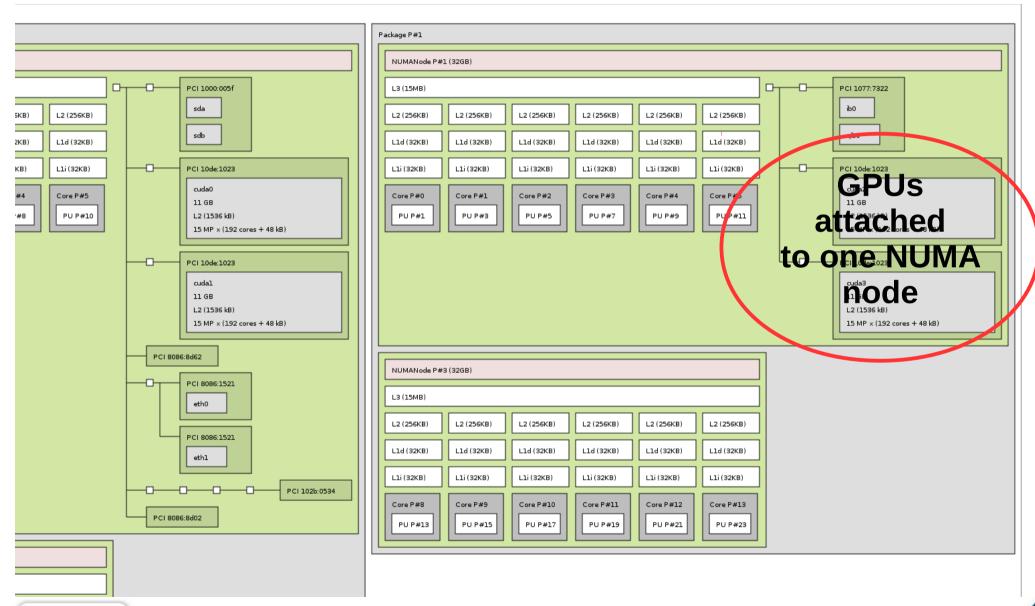


First take away messages

- Locality matters to communication performance
 - Machines are really far from flat

- Cores numbering is crazy
 - Never expect anything sane

It's actually worse than that



I/O affinity

- If you use GPUs or high performance networks, you must allocate host memory close to them
 - Otherwise DMA to GPUs slows down by 10-20% here
 - InfiniBand latency increases by 10%

 Need a way to know which cores/memory is close to which I/O device

Bind your processes



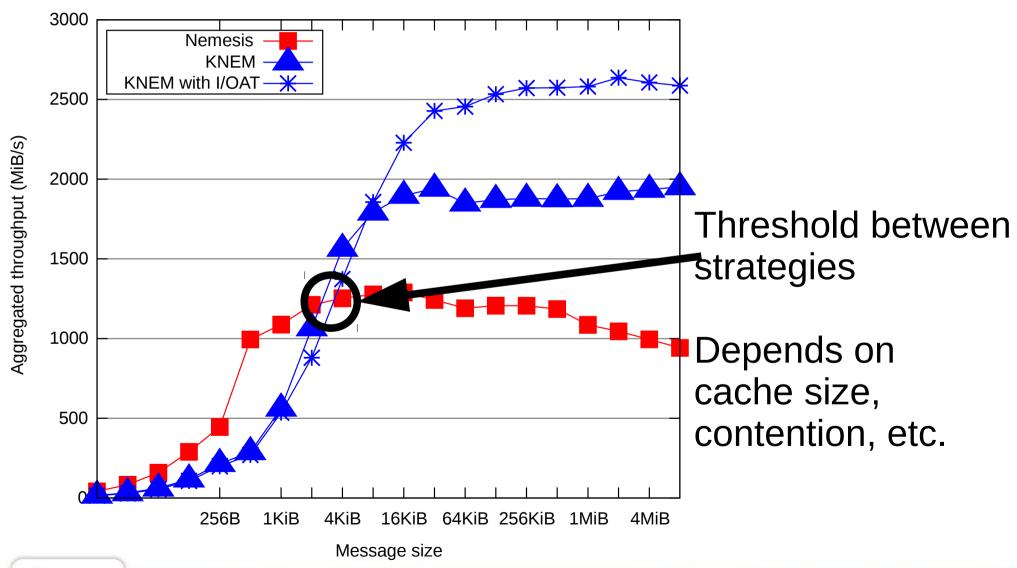
Where does locality actually matter?

- MPI communication between processes on the same node
- Shared memory too (threads, OpenMP, etc.)
 - Synchronization
 - Barriers use caches and memory too
 - Concurrent access to shared buffers
 - Producer-consumer, etc
- 15 years ago, locality was mostly an issue for large NUMA SMP machines (SGI, etc.)
 - Today it's everywhere
 - Because multicores and NUMA are everywhere

What to do about locality in runtimes?

- Place processes/tasks according to their affinities
 - If two tasks communicate/synchronize/share a lot, keep them physically close
 - Main focus of this talk
- Adapt your algorithms to the locality
 - Adapt communication/synchronization implementations to the topology
 - Ex: hierarchical OpenMP barriers
 - Another example in the next slide

Adapting MPI implementation thresholds to shared caches



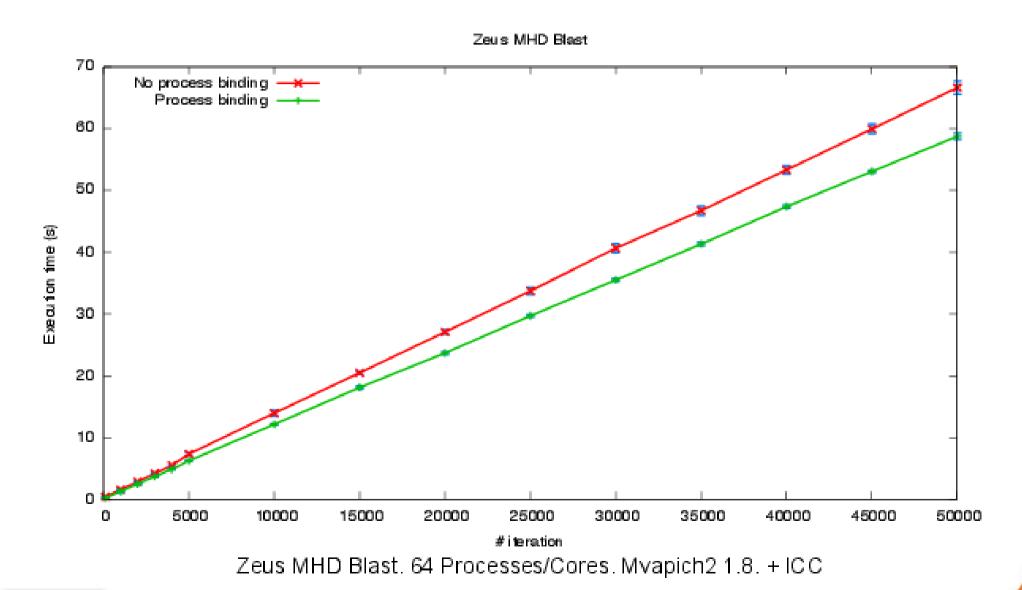


2015/09/21 EuroMPI 2015

Process binding

- Some MPI implementations bind processes by default (Intel MPI, Open MPI 1.8)
 - Because it's better for reproducibility
- Some don't
 - Because it may hurt your application
 - Oversubscribing? Dynamic processes?
- Binding doesn't guarantee that your processes are optimally placed
 - It just means your processes won't move
 - · No migration, less cache issues, etc.

To bind or not to bind?

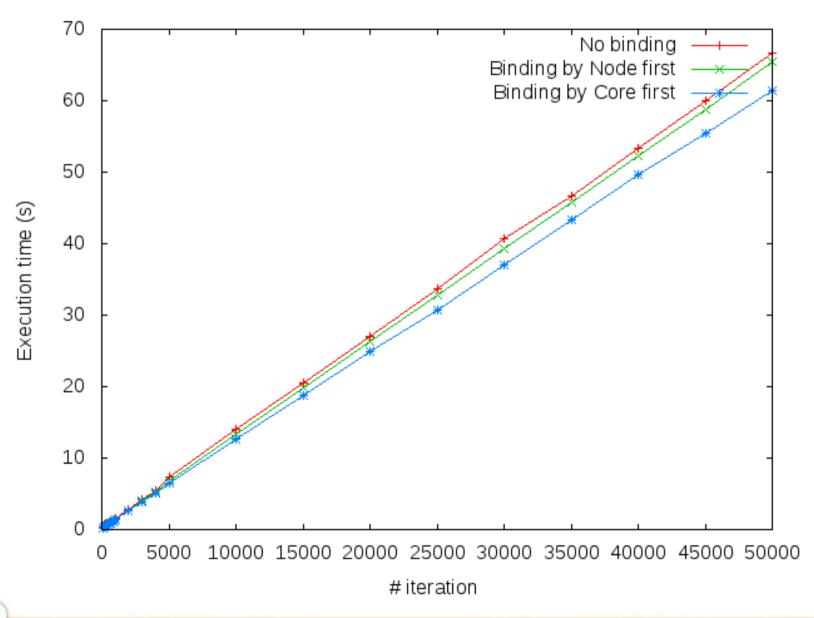




Ok, I need to bind. But where?

- Default binding strategies?
 - By core first (compact, --map-by core, etc.)
 - One process per core on first node,
 then one process per core on second node, ...
 - By node first (scatter, --map-by node/socket, etc.)
 - One process on first core of each node, then one process on second core of each node, ...
- Your application likely prefers one to the other
 - Often the first one
 - Because your algorithms often communicate more between immediate neighbots
 - Sometimes the other one...

Binding strategy impact



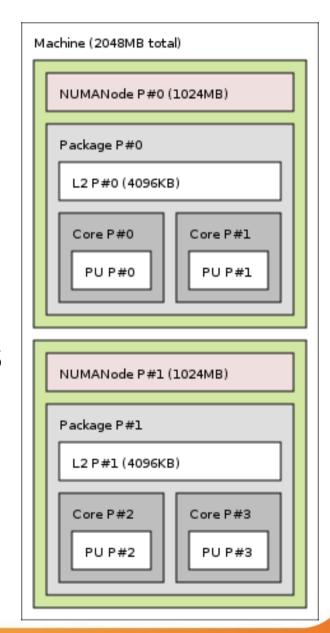


2015/09/21 EuroMPI 2015

How do I choose?

- Dilemma
 - Use cores 0 & 1 to share cache and improve synchronization cost?
 - Use cores 0 & 2 to maximize memory bandwidth?
- Depends on the application needs
 - And machine characteristics

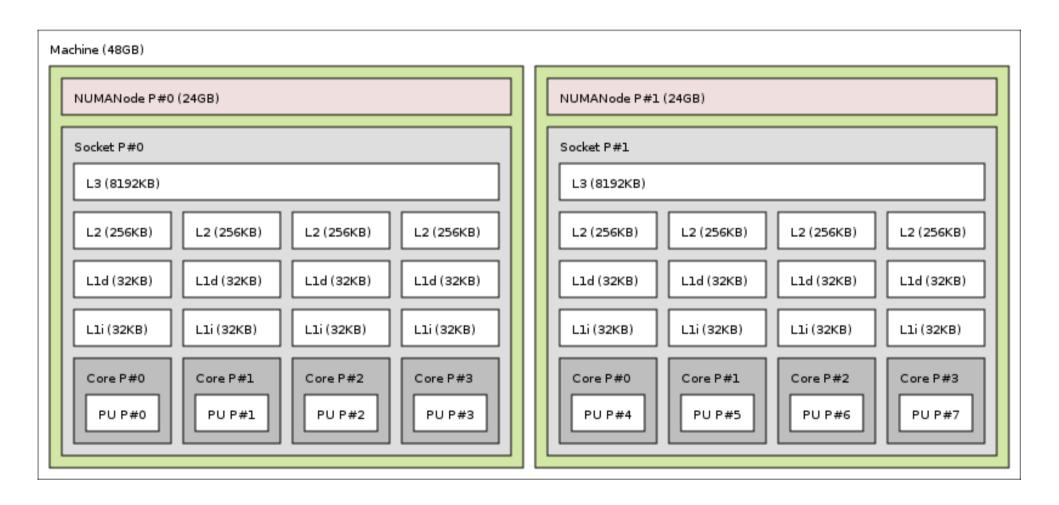
More about this later



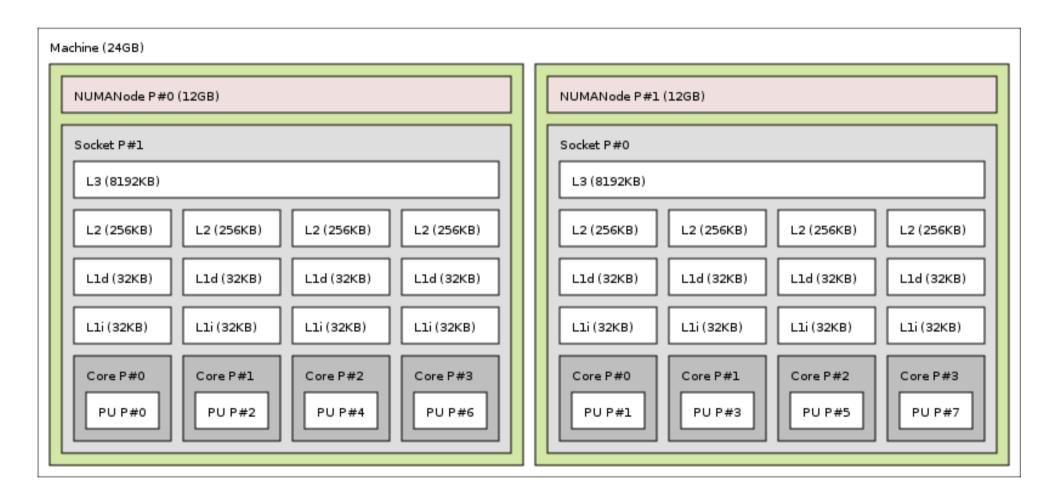
What's the actual problem?



Example of dual Nehalem Xeon machine



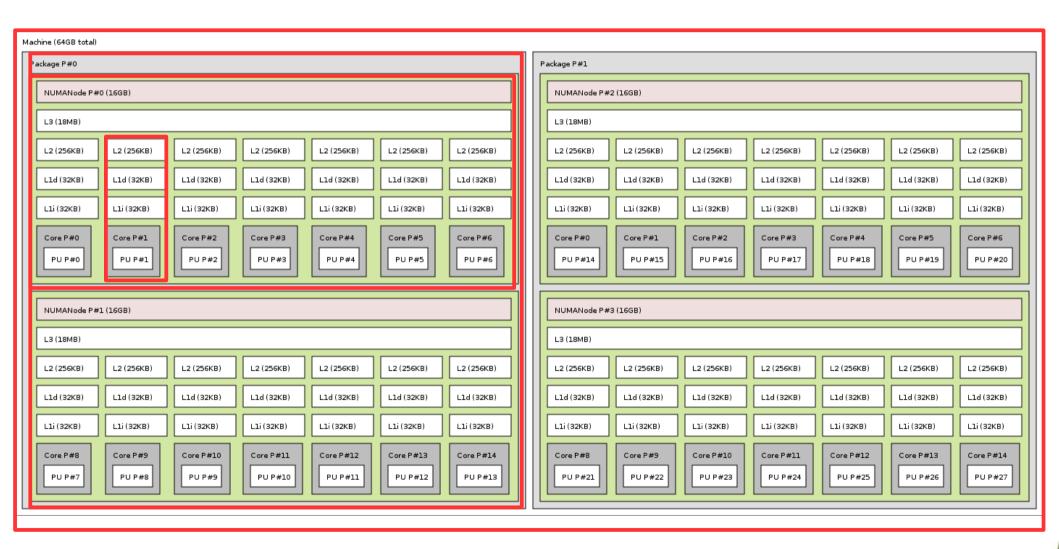
Another example of dual Nehalem Xeon machine



Processor and core numbers are crazy

- Resource ordering/numbering is unpredictable
 - Ordering by any combination of NUMA/processor/core/hyperthread
 - Can (and does) change with the vendor, BIOS version, etc.
- Some resources may be unavailable
 - Batch schedulers allocates parts of machines
 - Core numbers may be non-consecutive, not start at 0, etc.
- Don't assume anything about these numbers
 - Otherwise your code won't be portable

Vertical ordering of levels (who contains who)



Vertical ordering isn't reliable either

- Modern processors have 2 NUMA nodes each
 - Xeon E5v3, Opteron 6000, Power8, Sparc64 XIfx
 - But old platforms have multiple processor sockets per NUMA nodes
- Levels of caches and sharing may vary

- Don't assume anything about vertical ordering
 - Or (again) your code won't be portable
 - e.g.: Even the Intel OpenMP binding isn't always correct

Gathering topology information is difficult

- Lack of generic, uniform interface
 - Operating system specific
 - /proc and /sys on Linux
 - rset, sysctl, lgrp, kstat on other OS
 - Hardware specific
 - x86 CPUID instruction, device-tree, PCI config space, etc.
- Evolving technology
 - AMD Bulldozer introduced dual-core Compute Units
 - It's not two real cores, neither one hyper-threaded core
 - New kinds of hierarchy/resources?
- And some BIOS report buggy information

(nría_

Binding is difficult too

- Lack of generic, uniform interface (again)
 - Process/thread binding
 - sched_affinity() system call changed twice in Linux
 - Memory binding
 - 3 different system-calls on Linux
 - mbind(), migrate_pages(), move_pages()
 - Different constraints
 - Bind to single core only? To contiguous set of cores? To random sets of cores?
 - Many different policies

Introducing hwloc (Hardware Locality)



What hwloc is

- Detection of hardware resources
 - Processing units (PU) = logical processors, hardware threads, hyperthreads
 - Things that can run a task
 - Core, packages (sockets), ... (things that contain PUs)
 - Memory nodes, shared caches
 - I/O devices
 - PCI devices and corresponding software handles
- Described as a tree
 - Logical resources identification and organization
 - Based on locality



What hwloc is (2/2)

- API and tools to consult the topology
 - Which cores are near this memory node?
 - Give me a single thread in this package
 - Which memory node is near this GPU?
 - What shared cache size between these cores ?
- Without caring about hardware strangeness
 - Non portable and crazy numbers, names, ...
- A portable binding API
 - No more Linux sched_setaffinity() API breakage
 - No more tens of different binding API with different types

What hwloc is **NOT**

- A placement algorithm
 - hwloc gives hardware information
 - You're the one that knows what your software does/needs
 - You're the one that must match software affinities to hardware localities
 - We give you the hardware information you need
- A profiling tool
 - Other tools (e.g. likwid) give you hardware performance counters
 - hwloc can match them with the actual resource organization

History

- Runtime Inria project in Bordeaux, France
 - Thread scheduling over NUMA machines (2003...)
 - Marcel threads, ForestGOMP OpenMP runtime
 - Portable detection of NUMA nodes, cores and threads
 - Linux wasn't that popular on NUMA platforms 10 years ago
 - Other Unixes have good NUMA support
 - Extended to caches, packages, ... (2007)
 - Raised questions for new topology users
 - MPI process placement (2008)

History

- Marcel's topology detection extracted as standalone library (2009)
- Noticed by the Open MPI community
 - They knew their PLPA library wasn't that good
- Merged both libraries as hwloc (2009)
- BSD-3
- Still mainly developed by Inria Bordeaux
 - Collaboration with Open MPI community
 - Contributions from MPICH, Redhat, IBM, Oracle, ...

Alternative software with advanced topology knowledge

- Likwid
 - x86 only, needs update for each new processor generation, no extensive C API
 - It's more kind of a performance optimization tool
 - Now uses hwloc internally
- Intel Compiler (icc)
 - x86 specific, no API
- Iscpu, Ishw, Isusb, ...
 - Specific to some resources
 - Inventory without locality information

hwloc Status

- Current stable release: 1.11.0
 - 1.11.1 expected in October
- Support for most operating systems and HPC platforms
- Major release every 6 months
 - Backward compatible
- Next major release will be super-major
 - 2.0 expected end of 2015 or early 2016
 - Will break the ABI (not fully backward compatible)
 - Fix bad ideas from the first hwloc API

hwloc's view of the hardware

- Tree of objects
 - Machines, NUMA memory nodes, sockets, caches, cores, threads
 - Logically ordered
 - Grouping similar objects using distances between them
 - Avoids enormous flat topologies
 - Many attributes
 - Memory node size
 - Cache type, size, line size, associativity
 - Physical ordering
 - Miscellaneous info, customizable

Installing hwloc

 Packages available in Debian, Ubuntu, Redhat, Fedora, CentOS, ArchLinux, NetBSD, etc

- You want the development headers too
 - libhwloc-dev, hwloc-devel, ...

Manual installation

- Take a recent tarball at http://www.open-mpi.org/projects/hwloc
- Dependencies
 - On Linux, numactl/libnuma development headers
 - Cairo headers for Istopo graphics
- ./configure --prefix=\$PWD/install
 - Very few configure options

Check the summary at the end of configure

Manual installation

- make
- make install
- Useful environment variables

```
export PATH=$PATH:<prefix>/bin
export LD_LIBRARY_PATH=$LD_LIBRARY_PATH:<prefix>/lib
export PKG_CONFIG_PATH=$PKG_CONFIG_PATH:config
export MANPATH=$MANPATH:<prefix>/share/man
```

(nría_

Using hwloc for this tutorial

Install hwloc on your preferred cluster

- And install it on your laptop too
 - It will make remote machine consulting easier

Using hwloc

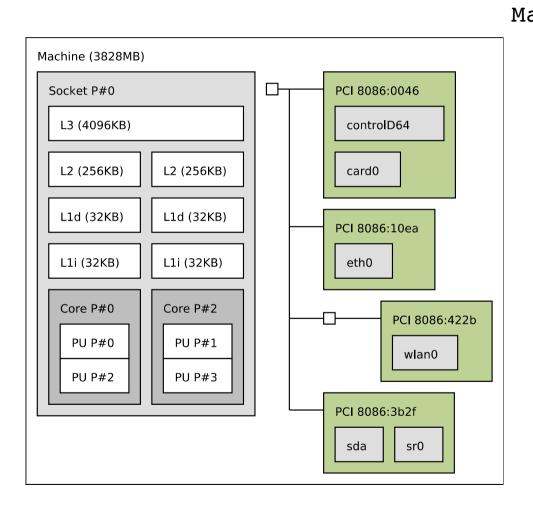
- Many hwloc command-line tools
 - Istopo and hwloc-*
- ... but the actual hwloc power is in the CAPI

Perl and Python bindings

Command-line Tools



Istopo (displaying topologies)



```
Machine (3828MB)
  Socket L#0 + L3 L#0 (4096KB)
    L2 L\#0 (256KB) + Core L\#0
      PU L#0 (P#0)
      PU L#1 (P#2)
    L2 L#1 (256KB) + Core L#1
      PU L#2 (P#1)
      PU L#3 (P#3)
  HostBridge L#0
    PCI 8086:0046
      GPU L#0 "controlD64"
    PCI 8086:10ea
      Net L#2 "eth0"
    PCIBridge
      PCI 8086:422b
        Net L#3 "wlan0"
    PCI 8086:3b2f
      Block L#4 "sda"
      Block L#5 "sr0"
```

Istopo

- Many output formats
 - Text, Cairo (PDF, PNG, SVG, PS), Xfig, ncurses
 - Automatically guessed from the file extension
- XML dump/reload
 - Faster, convenient for remote debugging
- Configuration options for nice figures for papers
 - Horizontal/Vertical placement
 - Legend
 - Ignoring things
 - Creating fake topologies

Istopo

- \$ Istopo
- \$ Istopo --no-io -
- \$ Istopo myfile.png
- \$ ssh host Istopo saved.xml
- \$ Istopo -i saved.xml
- \$ ssh myhost Istopo -.xml | Istopo --if xml -i -
- \$ Istopo -i "node:4 socket:2 core:2 pu:2"

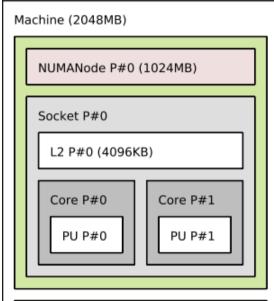
hwloc-bind (binding processes, threads and memory)

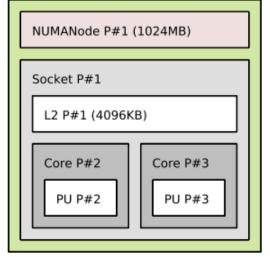
- Bind a process to a given set of CPUs
 \$ hwloc-bind package:1 -- mycommand myargs...
 \$ hwloc-bind os=mlx4 0 -- mympiprogram ...
- Bind an existing process
 - \$ hwloc-bind --pid 1234 node:0
- Bind memory
 - \$ hwloc-bind --membind node:1 --cpubind node:0 ...
- Find out if a process is already bound
 - \$ hwloc-bind --get --pid 1234
 - \$ hwloc-ps



hwloc-calc (calculating with objects)

- Convert between ways to designate sets of CPUs, objects... and combine them
 - \$ hwloc-calc package:1.core:1 ~pu:even 0x00000008
 - \$ hwloc-calc --number-of core node:0
 - \$ hwloc-calc --intersect pu package:1 2,3
- The result may be passed to other tools
- Multiple invocations may be combined
- I/O devices also supported \$ hwloc-calc os=eth0





Other tools

- Get some object information
 - hwloc-info
- Generate bitmaps for distributing multiple processes on a topology
 - hwloc-distrib
- Save a Linux node topology info for debugging
 - hwloc-gather-topology
- Manipulating multiple topologies, etc.

Hands-on Istopo

- Gather the topology of one server
- Display it on another machine
- Hide caches
- Remove the legend
- Restrict the display to a single package
- Export to PDF

Hands-on hwloc-bind and hwloc-calc

- Bind a process to a core and verify its binding
- Find out how many cores are in the second NUMA node
- Find out the physical numbers of all non-first hyperthreads
- Find out which cores are close to InfiniBand
- Compare the DMA bandwidth from GPU#0 to both NUMA nodes using cudabw

C Programming API



API basics

A hwloc program looks like this

```
#include <hwloc.h>
```

```
hwloc_topology_t topo;
```

```
hwloc_topology_init(&topo);
/* ... configure what topology to build ... */
hwloc_topology_load(topo);
```

/* ... play with the topology ... */

hwloc_topology_destroy(topo);



Major hwloc types

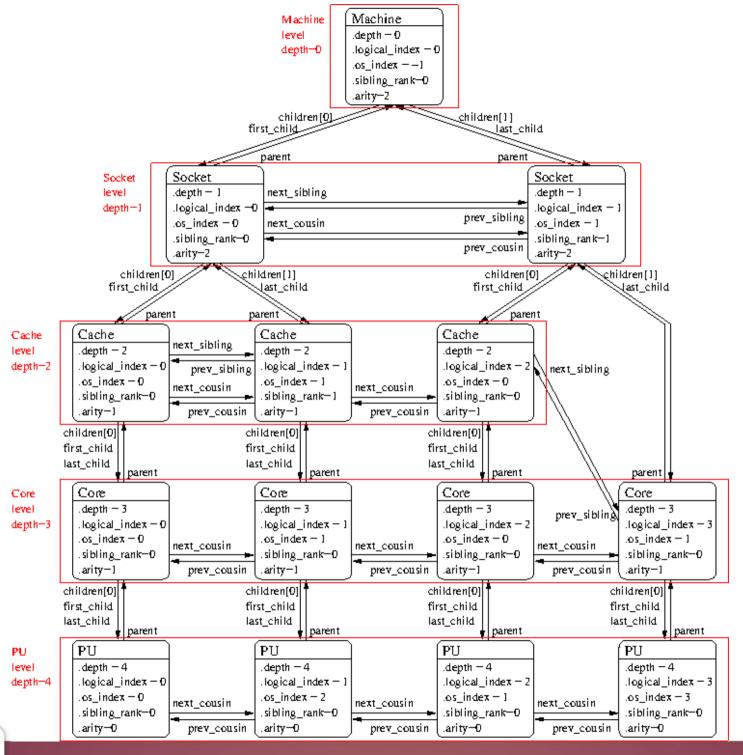
- The topology context : hwloc_topology_t
 - You always need one
- The main hwloc object : hwloc_obj_t
 - That's where the actual info is
 - The structure isn't opaque
 - It contains many pointers to ease traversal
- Object type : hwloc_obj_type_t
 - HWLOC_OBJ_PU, _PACKAGE, _CORE, _NODE, ...



Object information

- Type
- Optional name string
- Indexes (see later)
- cpusets and nodesets (see later)
- Tree pointers (*cousin, *sibling, arity, *child*, parent)
- Type-specific attribute union
 - obj->attr->cache.size
 - obj->attr->pcidev.linkspeed
- String info pairs





Browsing as a tree

- The root is hwloc_get_root_obj(topo)
- Objects have children
 - obj->arity is the number of children
 - The array of children is obj->children[]
 - They are also in a list
 - obj->first_child, obj->last_child
 - child->prev_sibling, child->next_sibling
 - NULL-terminated
- The parent is obj->parent (or NULL)



Browsing as levels

- The topology is also organized as levels of identical objects
 - Cores, L2d Caches, ...
 - All PUs at the bottom
- Number of levels hwloc_topology_get_depth(topo)
- Number of objects on a level hwloc_get_nbobjs_by_type(topo, type) hwloc_get_nbobjs_by_depth(topo, depth)
- Convert between depth and type using hwloc_get_type_depth() or hwloc_get_depth_type()

Browsing as levels

- Find objects by level and index
 - hwloc_get_obj_by_type(topo, type, index)
 - There are variants taking a depth instead of a type
 - Note: the depth of my child is not always my depth + 1
 - Think of asymmetric topologies
- Iterate over objects of a level
 - Objects at the same levels are also interconnect by prev/next_cousin pointers
 - Don't mix up siblings (children list) and cousins (level)
 - hwloc_get_next_obj_by_type/depth()

Hands-on browsing the topology

Starting from basic.c

- Print the number of cores
- Print the type of the common ancestor of cores 0 and 2
- Print the memory size near core 0
- Iterate over all PUs and print their physical numbers

Physical or OS indexes

- obj->os_index
 - The ID given by the OS/hardware
- P#3
 - Default in Istopo graphic mode
 - Istopo -p
- NON PORTABLE
 - Depend on motherboards, BIOS, version, ...
- DON'T USE THEM



Logical indexes

- obj->logical_index
 - The index among an entire level
- L#2
 - Default in Istopo except in graphic mode
 - Istopo -l
- Always represent proximity (depth-first walk)
- PORTABLE
 - Does not depend on OS/BIOS/weather
- That's what you want to use

But I still need OS indexes when binding ?!

- NO!
- Just use hwloc for binding, you won't need physical/OS indexes ever again

- If you want to bind the execution to a core
 - hwloc_set_cpubind(core->cpuset)
 - Other API functions for binding entire processes, single thread, memory, for allocating bound memory, etc.

66

Bitmap, CPU sets, Node sets

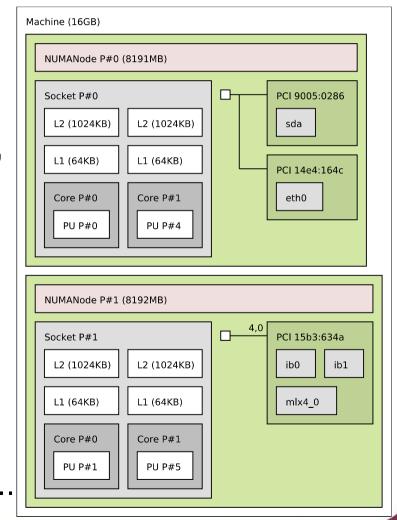
- Generic mask of bits : hwloc_bitmap_t
 - Possibly infinite
 - Opaque, used to describe object contents
 - Which PU are inside this object (obj->cpuset)
 - Which NUMA nodes are close to this object (obj->nodeset)
 - Can be combined to bind to multiple cores, etc.
 - and, or, xor, not, ...

Hands-on bitmaps and binding

- Bind a process to cores 2 and 4
- Print its binding
- Print where it's actually running
 - Repeat
- Rebind to avoid migrating between cores
 - hwloc_bitmap_singlify()

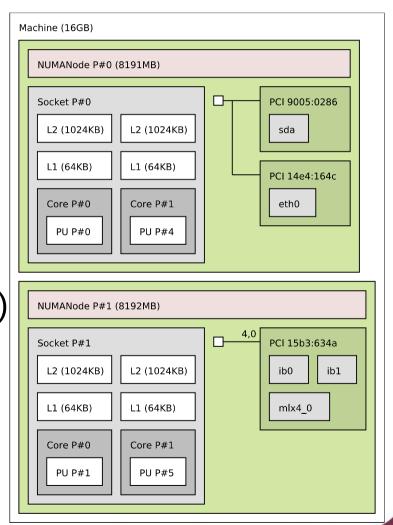
I/O devices

- Binding tasks near the devices they use improves their data transfer time
 - GPUs, high-performance NICs, InfiniBand, ...
- You cannot bind tasks or memory on these devices
 - But these devices may have interesting attributes
 - Device type, GPU capabilities, embedded memory, link speed, ...



I/O objects

- Some I/O trees are attached to the object they are close to
- PCI device objects
 - Optional I/O bridge objects
- How to match your software handle with a PCI device ?
 - OS/Software devices (when known)
 - sda, eth0, ib0, mlx4_0
- Disabled by default
 - Except in Istopo



Hands-on I/O

Load cuda modules, etc.

Starting from cuda.c

Find the NUMA node near each CUDA device

Starting form ib.c

Find the NUMA node near each IB device

Extended attributes

- obj->userdata pointer
 - Your application may store whatever it needs there
 - hwloc won't look at it, it doesn't know what's it contains

- (name, value) info attributes
 - Basic string annotations, hwloc adds some
 - Hostname, Kernel release, CPU model, PCI vendor, ...
 - See Istopo -v for (many) examples
 - You may add your own



Configuring the topology

- Between hwloc_topology_init() and load()
 - hwloc_topology_set_xml(), set_synthetic()
 - hwloc_topology_set_flags(), set_pid()
 - hwloc_topology_ignore_type()

- After hwloc_topology_load()
 - hwloc_topology_restrict()
 - hwloc_topology_insert_misc_object...

Helpers

- hwloc/helper.h contains a lot of helper functions
 - Iterators on levels, children, restricted levels
 - Finding caches
 - Converting between cpusets and nodesets
 - Finding I/O objects
 - And much more
- Use them to avoid rewriting basic functions
- Use them to understand how things work and write what you need

Conclusion



More information

- The documentation
 - http://www.open-mpi.org/projects/hwloc/doc/
 - Related pages
 - http://www.open-mpi.org/projects/hwloc/doc/v1.11.0/pages.php
 - FAQ
 - http://www.open-mpi.org/projects/hwloc/doc/v1.11.0/a00028.php
- README and HACKING in the source
- hwloc-users@open-mpi.org for questions
- hwloc-devel@open-mpi.org for contributing
- hwloc-announce@open-mpi.org for new releases
- https://github.com/open-mpi/hwloc/issues for reporting bugs

Thanks!

Questions?

http://www.open-mpi.org/projects/hwloc



Brice.Goglin@inria.fr